

BROMIC SMART-HEAT™

ECLIPSE SMART-HEAT™ ELECTRIC

Reimagine the outdoors with our Eclipse Smart-Heat[™] series. Available in seven unique designs, the Bromic Eclipse series adds style, warmth and light to design-focused outdoor spaces.



ECLIPSE ELECTRIC PORTABLE

600MM TWIN CEILING MOUNT POLE

600MM STRAIGHT CEILING MOUNT POLE

WALL MOUNT



ECLIPSE SMART-HEAT™ ELECTRIC PORTABLE

Add warmth and comfort to outdoor spaces while striking the perfect balance between ambience, style, and functionality with our Eclipse Smart-Heat[™] Electric Portable Heater.








ECLIPSE SMART-HEAT™ ELECTRIC

Dim the lights and turn up the heat with our Eclipse Smart-Heat™ Electric heater. Available in six unique mounting options, the new Bromic Eclipse Smart-Heat™ Electric series brings comfort, light and style to commercial and residential outdoor spaces.




SEAMLESS INTEGRATION OF MODERN CLEAN LINES, MINIMALISTIC DESIGN AND QUALITY MATERIALS ACHIEVES INNOVATIVE STYLING AND TECHNICAL PERFORMANCE.

PLATINUM SMART-HEAT™ ELECTRIC WITH OPTIONAL RECESS KIT

BROMIC

PLATINUM SMART-HEAT™ ELECTRIC



BRŐI

Available in black and white, our Platinum Smart-Heat[™] Electric heater is specifically suited for low-clearance and design-focused spaces. This slim-line, stainless-steel unit spreads comfort evenly, all while minimising light emission and blending seamlessly into the background with our recess mounting solutions. The Platinum Electric range is also available in a marine-grade 316 stainless steel for extra longevity in coastal and marine environments.










TUNGSTEN SMART-HEAT™ ELECTRIC

Our Tungsten Smart-Heat[™] Electric series offers high performance radiant heating for outdoor and semi-enclosed spaces alike, with an industrial design style. It also boasts a high-temperature coating to suit all environments. With a stainless-steel construction, its durable element will emit a soft red glow to create a warm ambience in your space.





i.

This heater also has a range of accessories available to provide

BROMIC



EXTEND YOUR COMFORT OUTDOORS WITH THE SUPERIOR HEAT AND AWARD-WINNING DESIGN OF OUR SMART-HEAT^M OUTDOOR HEATERS.

TUNGSTEN SMART-HEAT™ PORTABLE

Its neutral black finish and award-winning design make it a piece of modern art. The Tungsten Smart-Heat[™] Portable heater offers efficient directional heat and is a versatile heating solution for any outdoor setting. Its modular construction with built-in wheels allows for easy manoeuvrability throughout tighter spaces.

BROMIC

SWITCH ON. GO WIRELESS.

SMART-HEAT[™] WIRELESS CONTROLLERS

With the option to connect groups of heaters from a single point as well as dimming heating outputs, the Smart-Heat[™] range of controllers controlling your environment.

bromic.com








DIMMER CONTROLLER* (ELECTRIC ONLY)

 \bigcirc

Wireless Dimmer Controller allows you to adjust the heat





BROMIC SMART-HEAT[™] LINK

is compatible with some of the leading Home Automation systems, allowing you to easily control your Bromic outdoor heaters from your home automation control panel.**

ECLIPSE **SMART-HEAT™ ELECTRIC PORTABLE**

MODEL

PRODUCT CODE	BH0820011-1
FUEL TYPE	ELECTRIC (3000W)
COLOUR	MATTE BLACK
MATERIAL (HEATER HEAD)	PREMIUM COATED 304 STAINLESS STEEL
MATERIAL (FREESTANDING FRAME)	PREMIUM, DOUBLE COATED STEEL
HEAT AREA	11M ²
LED COLOUR	WARM WHITE - DIMMABLE
LED TEMPERATURE	3000K
LED LUMENS	216.6
RATED CURRENT & VOLTAGE	220-240 V - A.C 50-60 HZ
MINIMUM FLOOR CLEARANCE	2000MM
MOUNTING OPTIONS	
FREESTANDING	\checkmark

CONTROL OPTIONS

DIMMER CONTROL	INCLUDED
MASTER REMOTE ECLIPSE*	BH4623003-1 (OPTIONAL)

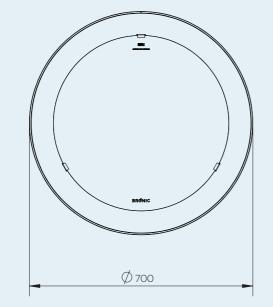
*Control up to six zones of heaters with unlimited heaters per zone from a single remote. Dimmer control required.

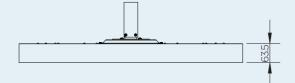
Measurements displayed within this catalogue are minimum requirements for installation.

Bromic takes no responsibility for incorrect or non-compliant installations.

All measurements in this catalogue are displayed in mm.

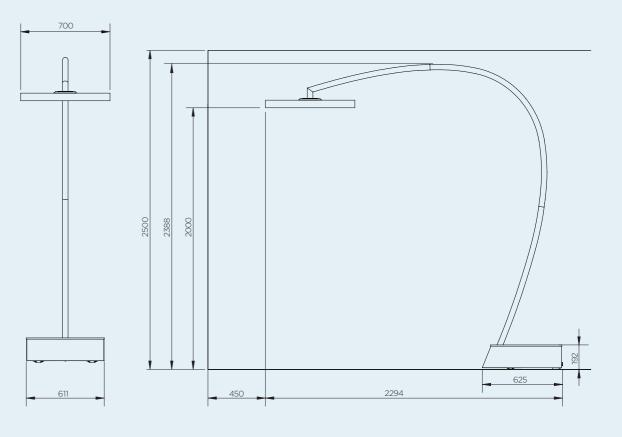
PRODUCT MEASUREMENTS



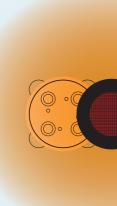


FREESTANDING

FRONT VIEW



HEAT AREA



3300

CEILING & WALL CLEARANCE

3000W SERIES

HEATING APPROXIMATELY 11M² 3000W HEATING POWER



*HEAT AREA DEPENDENT ON AMBIENT TEMPERATURE AND WIND. OPTIMUM CONDITIONS EXPERIENCED AT APPROX 15.5°C AND IN A LOW WIND COVERED ENVIRONMENT.

ECLIPSE **SMART-HEAT**[™] **ELECTRIC PENDANT**

MODEL

PRODUCT CODE	BH0920011-1
FUEL TYPE	ELECTRIC (3000W)
COLOUR	MATTE BLACK
MATERIAL (HEATER HEAD)	PREMIUM COATED 304 STAINLESS STEEL
MATERIAL (MOUNTING ARMS)	PREMIUM, DOUBLE COATED STEEL
HEAT AREA	11M ²
LED COLOUR	WARM WHITE - DIMMABLE
LED TEMPERATURE	3000K
LED LUMENS	216.6
RATED CURRENT & VOLTAGE	220-240 V - A.C 50-60 HZ
MINIMUM FLOOR CLEARANCE	CEILING 2438MM WALL 2438MM

MOUNTING OPTIONS

WALL MOUNT	BH3230016 (OPTIONAL)
200MM STRAIGHT CEILING MOUNT POLE	BH3230011 (OPTIONAL)
600MM STRAIGHT CEILING MOUNT POLE	BH3230012 (OPTIONAL)
600MM TWIN STRAIGHT CEILING MOUNT POLE	INCLUDED
600MM CURVED CEILING MOUNT POLE	BH3230014 (OPTIONAL)
1200MM STRAIGHT CEILING MOUNT POLE	BH3230015 (OPTIONAL)

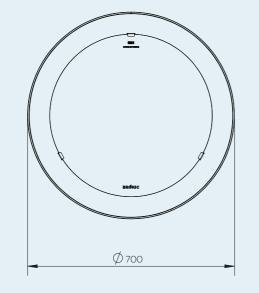
CONTROL OPTIONS

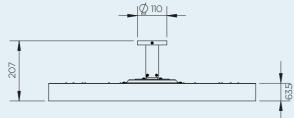
DIMMER CONTROL	INCLUDED
MASTER REMOTE ECLIPSE*	BH4623003-1 (OPTIONAL)

*Control up to six zones of heaters with unlimited heaters per zone from a single remote. Dimmer control required.

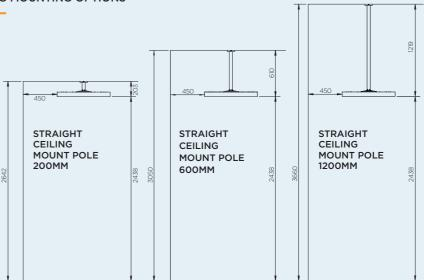
Measurements displayed within this catalogue are minimum requirements for installation. Bromic takes no responsibility for incorrect or non-compliant installations. All measurements in this catalogue are displayed in mm.

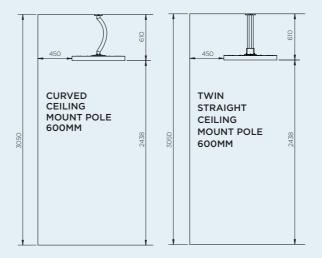
PRODUCT MEASUREMENTS



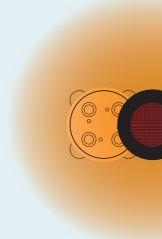


CEILING MOUNTING OPTIONS





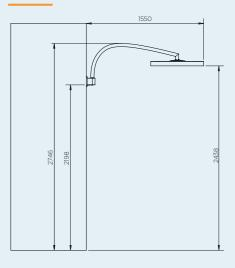
HEAT AREA



3300

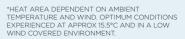
3300

WALL MOUNTING



3000W SERIES

HEATING APPROXIMATELY 11M² 3000W HEATING POWER



PLATINUM **SMART-HEAT™ GAS**

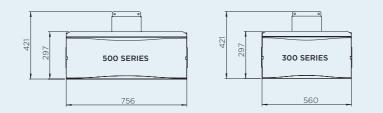
MODEL NUMBER	300 SERIES	500 SERIES
PRODUCT CODE	VARIOUS	VARIOUS
FUEL TYPE	LPG NG	LPG NG
COLOUR	BLACK STAINLESS	BLACK STAINLESS
HEAT AREA	12M ²	20M ²
RATED CURRENT	220 - 240 Va.c	220 - 240 Va.c
OUTPUT	25MJ	42MJ
MINIMUM FLOOR CLEARANCE	2500MM	2500MM

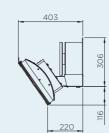
MOUNTING OPTIONS

CEILING MOUNT	\checkmark	\checkmark
WALL MOUNT	\checkmark	\checkmark
RECESSED FLUSH MOUNT	-	-
CEILING POLE MOUNT	\checkmark	\checkmark
FREESTANDING	-	-
CONTROL OPTIONS		
ON OFF	✓	\checkmark
ON OFF ON OFF PRODUCT CODE	✓ BH3130019-1	✓ BH3130019-1
	✓ BH3130019-1 -	✓ BH3130019-1 -

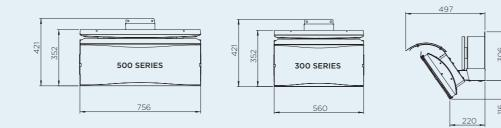
Measurements displayed within this catalogue are minimum requirements for installation. Bromic takes no responsibility for incorrect or non-compliant installations. All measurements in this catalogue are displayed in mm.

PRODUCT MEASUREMENTS

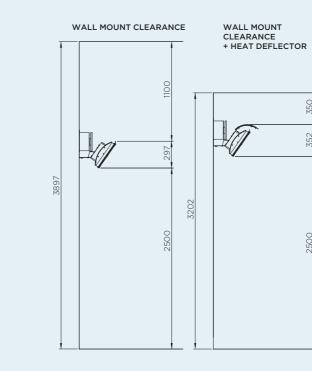




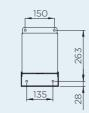
PRODUCT MEASUREMENTS WITH HEAT DEFLECTOR



CEILING & WALL MOUNT CLEARANCE

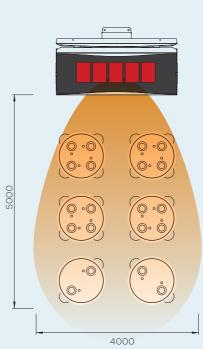


WALL BRACKET

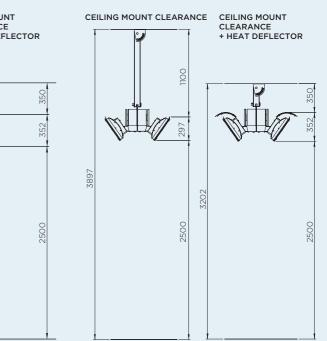


HEAT AREA

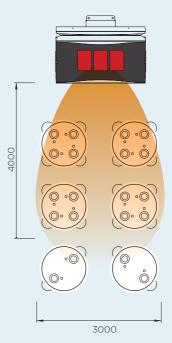
500 SERIES



HEATING APPROXIMATELY 20M² 42MJ HEATING POWER



300 SERIES



HEATING APPROXIMATELY 12M² 25MJ HEATING POWER

*HEAT AREA DEPENDENT ON AMBIENT TEMPERATURE AND WIND. OPTIMUM CONDITIONS EXPERIENCED AT APPROX 15.5°C. AND IN A LOW WIND COVERED ENVIRONMENT.


PLATINUM **SMART-HEAT™ ELECTRIC**

MODEL NUMBER	2300W SERIES	3400W SERIES	
PRODUCT CODES PLATINUM ELECTRIC	BH0320004 BH0320009	BH0320006 BH0320010	
PRODUCT CODES PLATINUM ELECTRIC MARINE	BH0320011 BH0320013	BH0320012 BH0320014	
FUEL TYPE	ELECTRIC	ELECTRIC	
COLOUR	BLACK WHITE	BLACK WHITE	
HEAT AREA	6M ²	10M ²	
RATED CURRENT	220 - 240V/9.6A	220 - 240V/14.2A	
MINIMUM FLOOR CLEARANCE	WALL 1800MM CEILING 2400MM	WALL 1800MM CEILING 2400MM	
MOUNTING OPTIONS			
CEILING MOUNT	\checkmark	\checkmark	
CEILING RECESS KIT PRODUCT CODES	BH3130017	BH3130027	
WALL MOUNT	✓	\checkmark	
RECESSED FLUSH MOUNT	✓	✓	
CEILING POLE MOUNT	✓	✓	
CEILING POLE (600MM) PRODUCT CODE	BH3130023	BH3130023	
CEILING POLE (1200MM) PRODUCT CODE	BH3130024	BH3130024	
FREESTANDING	-	-	
CONTROL OPTIONS			
ON OFF	✓	\checkmark	
ON OFF PRODUCT CODE	BH3130019-1	BH3130019-1	
DIMMER	\checkmark	\checkmark	
DIMMER PRODUCT CODE	BH3130020-1	BH3130020-1	
MASTER REMOTE *	\checkmark	\checkmark	
MASTER REMOTE PRODUCT CODE	BH3130021	BH3130021	

* Control up to six zones of heaters with unlimited heaters per zone from a single remote control. Dimmer control required. Remote control operates within 30m of heaters.

Measurements displayed within this catalogue are minimum requirements for installation. Bromic takes no responsibility for incorrect or non-compliant installations. All measurements in this catalogue are displayed in mm.

PRODUCT MEASUREMENTS



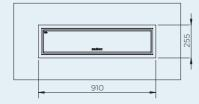


CEILING RECESS FRAME 3400W

3400W

CEILING RECESS KIT

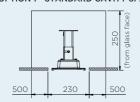
CEILING RECESS FRAME 2300W

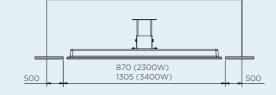




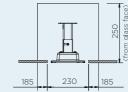
CEILING CAVITY GUIDE

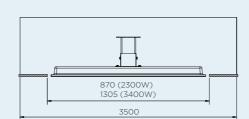
MINIMUM CAVITY SIZE FOR BOTH 2300W & 3400W MODELS OPTION 1 - STANDARD CAVITY SPACE







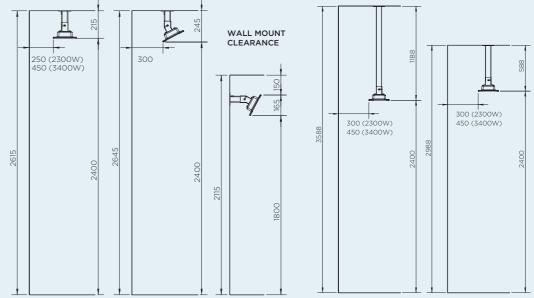




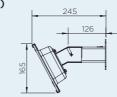
CEILING & WALL MOUNT CLEARANCE

CEILING MOUNT CLEARANCE

FRONT DOWN MOUNT ANGLE MOUNT



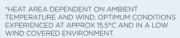
WALL BRACKET (INCLUDED)




HEAT AREA

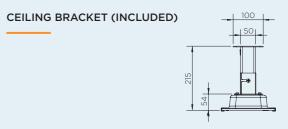
2300W SERIES HEATING APPROXIMATELY 6M² 2300W HEATING POWER

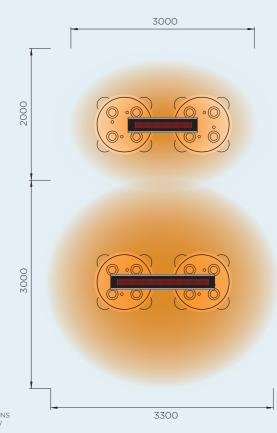
3400W SERIES HEATING APPROXIMATELY 10M² 3400W HEATING POWER





CEILING POLE CLEARANCE





TUNGSTEN **SMART-HEAT**[™] GAS

MODEL NUMBER	300 SERIES	500 SERIES	
PRODUCT CODE	VARIOUS	VARIOUS	
FUEL TYPE	LPG NG	LPG NG	
COLOUR	BLACK	BLACK	
HEAT AREA	12M ²	20M ²	
ELECTRICAL CONNECTION	220 - 240 Va.c.	220 - 240 Va.c	
OUTPUT	25MJ	42MJ	
MINIMUM FLOOR CLEARANCE	2500MM	2500MM	

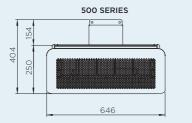
MOUNTING OPTIONS


CEILING MOUNT	\checkmark	\checkmark	
WALL MOUNT	\checkmark	\checkmark	
RECESSED FLUSH MOUNT	-	-	
CEILING POLE MOUNT	\checkmark	\checkmark	
FREESTANDING	-	-	
CONTROL OPTIONS			

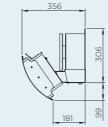
ON OFF	\checkmark	\checkmark
ON OFF PRODUCT CODE	BH3130019-1	BH3130019-1
DIMMER	-	-
MASTER REMOTE	-	-

Measurements displayed within this catalogue are minimum requirements for installation. Bromic takes no responsibility for incorrect or non-compliant installations. All measurement in this catalogue are displayed in mm.

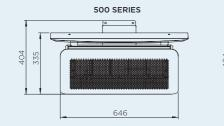
PRODUCT MEASUREMENTS

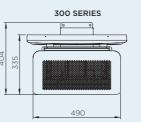


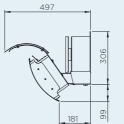




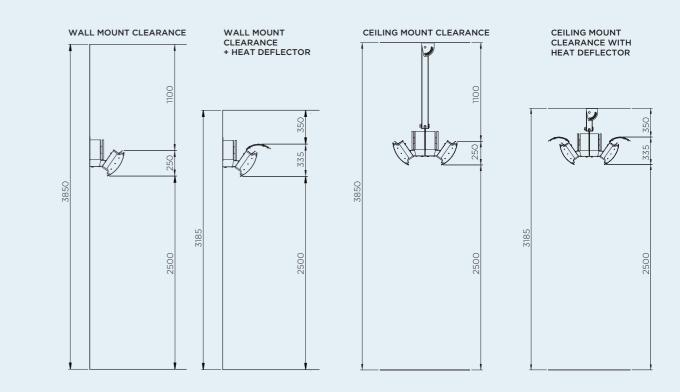
PRODUCT MEASUREMENTS WITH HEAT DEFLECTOR



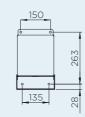




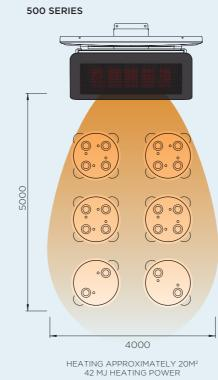
CEILING & WALL MOUNT CLEARANCE

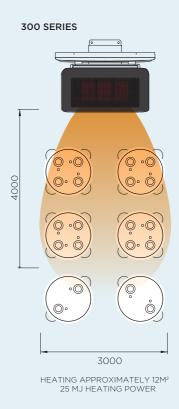


WALL BRACKET



HEAT AREA



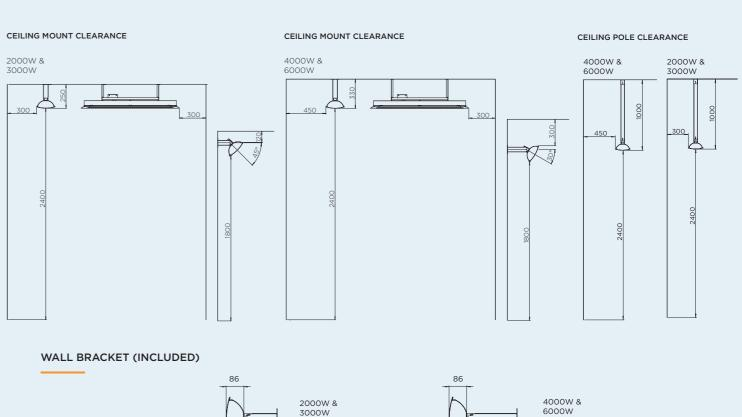


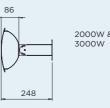
*HEAT AREA DEPENDENT ON AMBIENT TEMPERATURE AND WIND. OPTIMUM CONDITIONS EXPERIENCED AT APPROX 15.5°C AND IN A LOW WIND COVERED ENVIRONMENT.

TUNGSTEN **SMART-HEAT™ ELECTRIC**

		-		
MODEL NUMBER	2000 SERIES	3000 SERIES	4000 SERIES	6000 SERIES
PRODUCT CODE	BH0420022-1 BH0420026-1	BH0420023-1 BH0420027-1	BH0420024-1 BH0420028-1	BH0420025-1 BH0420029-1
FUEL TYPE	ELECTRIC	ELECTRIC	ELECTRIC	ELECTRIC
COLOUR	BLACK WHITE	BLACK WHITE	BLACK WHITE	BLACK WHITE
HEAT AREA	6M ²	9M ²	11M ²	13M ²
RATED CURRENT **	220 - 240V/8.3A	220 - 240V/12.5A	220 - 240V/16.6A	220 - 240V/25A
MINIMUM FLOOR CLEARANCE	WALL 1800MM	CEILING 2400MM	WALL 1800MM	CEILING 2400MM
MOUNTING OPTIONS				
CEILING MOUNT	\checkmark	\checkmark	\checkmark	√
CEILING RECESS KIT PRODUCT CODES	BH8180010	BH8180011	BH8180010	BH8180011
WALL MOUNT	\checkmark	\checkmark	\checkmark	\checkmark
RECESSED FLUSH MOUNT	\checkmark	\checkmark	\checkmark	\checkmark
CEILING POLE MOUNT	\checkmark	\checkmark	\checkmark	\checkmark
TUBE SUSPENSION KIT PRODUCT CODE		BH818001	2	
FREESTANDING	-	-	-	-
CONTROL OPTIONS				
ON OFF	\checkmark	\checkmark	\checkmark	\checkmark
ON OFF PRODUCT CODE		BH3130019	9-1	
DIMMER	\checkmark	\checkmark	\checkmark	\checkmark
DIMMER PRODUCT CODE		BH313002	0-1	
MASTER REMOTE *	\checkmark	\checkmark	\checkmark	\checkmark
MASTER REMOTE PRODUCT CODE		BH313002	21	

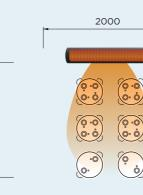
Measurements displayed within this catalogue are minimum requirements for installation. Bromic takes no responsibility for incorrect or non-compliant installations. All measurements in this catalogue are displayed in mm. * Control up to six zones of heaters with unlimited heaters per zone from a single remote control. Dimmer control required. Control operates within **CEILING & WALL MOUNT CLEARANCE**



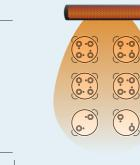


HEAT AREA





4000W SERIES




CEILING RECESS

30m of heaters.


** Black models only.

PRODUCT MEASUREMENTS



1117

CEILING RECESS FRAME 2000W & 4000W

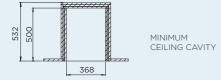


1410

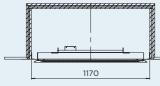
3000W & 6000W

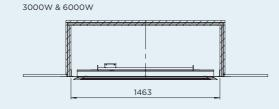
CEILING RECESS

2000W & 4000W



2000W & 4000W





*HEAT AREA DEPENDENT ON AMBIENT TEMPERATURE AND WIND. OPTIMUM CONDITIONS EXPERIENCED AT APPROX 15.5°C AND IN A LOW WIND COVERED ENVIRONMENT.

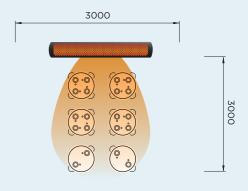
3000

3300

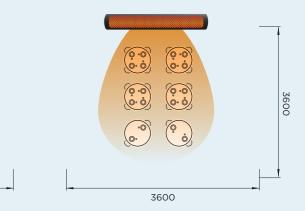
3300

3000W SERIES

331



6000W SERIES



TUNGSTEN **SMART-HEAT™ PORTABLE**

MODEL NUMBER

PRODUCT CODE	VARIOUS
FUEL TYPE	LPG
COLOR	BLACK
HEAT AREA	20M ²
RATED CURRENT	-
OUTPUT	40MJ
MINIMUM CEILING CLEARANCE	1000MM

MOUNTING OPTIONS

CEILING MOUNT	-
WALL MOUNT	-
RECESSED FLUSH MOUNT	-
CEILING POLE MOUNT	-
FREESTANDING	\checkmark

CONTROL OPTIONS

ON OFF	-
DIMMER	-
MASTER REMOTE	-

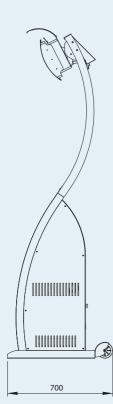
ADDITIONAL OPTIONS

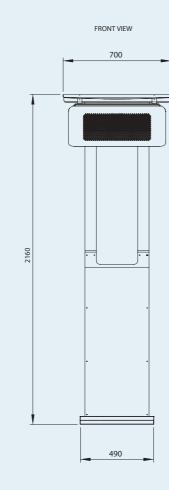
NATURAL GAS CONVERSION KIT PRODUCT CODE BH8	
HEATER COVER PRODUCT CODE BH3	030010

Measurements displayed within this catalogue are minimum requirements for installation. Bromic takes no responsibility for incorrect or non-compliant installations. All measurements in this catalogue are displayed in mm.

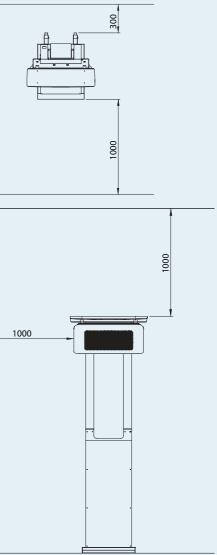
SIDE VIEW


PRODUCT MEASUREMENTS





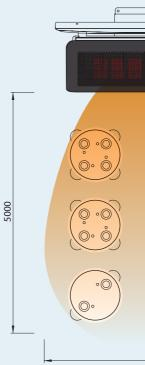
CEILING & WALL CLEARANCE



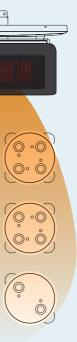


3160

HEAT AREA



4000



TUNGSTEN PORTABLE HEATING APPORXIMATELY 20M² 40MJ HEATING POWER

*HEAT AREA DEPENDENT ON AMBIENT TEMPERATURE AND WIND. OPTIMUM CONDITIONS EXPERIENCED AT APPROX 15.5°C AND IN A LOW WIND COVERED ENVIRONMENT.



DESIGN SERVICE

bromic.com



ABOUT **BROMIC** GROUP

reaches back to 1978. Initially a supplier of gas an international leader that designs, manufactures



nic pursues a policy of continuing improvement in design and performance of its products. The right is therefore reserved to vary specifications without notice.

BROMIC.COM

ASIA PACIFIC | NORTH AMERICA | EUROPE